6 Wells Mount, Upper Cumberworth HD8 8XQ















THIS BEAUTIFULLY PRESENTED FOUR BEDROOM DETACHED HOME BOASTS FRONT AND REAR GARDENS, INTEGRAL GARAGE AND A LOVELY CUL-DE-SAC POSITION.






ENTRANCE HALL 10'8" apx x 2'10" apx

You enter the property through a glazed UPVC side door into this welcoming entrance hallway where there are oak veneer doors leading to the downstairs W.C, lounge, kitchen and garage. There is Flotex flooring underfoot.

DOWNSTAIRS W.C 5'11" apx x 2'9" apx

This useful downstairs W.C is fitted with a hand wash basin with mixer tap which sits upon a vanity unit and a low level W.C. There is a side facing obscure glazed window, laminate wood effect flooring and a door which leads through to the entrance hall.



KITCHEN 12'9" apx x 10'5" apx


This stylish kitchen comprises of handleless teal wall and base units with rose gold profiles, contrasting black laminate work surfaces and upstands, a rose gold glass splash back and a sink and drainer with mixer tap. There is an integrated electric oven, induction hob and extractor fan over alongside an integrated fridge freezer, dishwasher, under unit and plinth lighting. The room could accommodate a breakfast table if desired and there is a front facing window which lets in lots of natural light, spot lighting to the ceiling, wood effect laminate flooring and a door which leads through to the hall. A cupboard neatly houses the property's central heating boiler.





LIVING DINING ROOM 21'4" max x 16'4" max

Spanning the full width of the property is this stunning living, dining room. There is ample space for a range of furniture including sofas and dining table and chairs. The room is flooded with natural light, courtesy of the rear facing window and glazed patio doors which open onto the garden. Additional natural light shines through the side facing window. There is a wall mounted electric fire with a stone effect surround which creates a lovely focal point to the room, a stunning open staircase leads to the first floor landing and an under stairs cupboard provides storage. A door leads through to the hall.











FIRST FLOOR LANDING 15'1" max x 8'11" apx inc stairs

Stairs rise from the living dining room to a spacious first floor landing where there are oak veneer doors leading to the four bedrooms and house bathroom. There is also a handy airing cupboard off the landing and a convenient ceiling hatch providing access to the partly boarded loft. The landing provides space for freestanding furniture items if required and has a wonderful feature arch window.





BEDROOM ONE 12'2" apx x 10'10" apx

Positioned to the front of the property is this generously sized double bedroom which offers ample space for a range of bedroom furniture and has a front facing window looking out over the cul-de-sac. There is a ceiling fan and lighting, neutral decor and a door leading through to the landing.





BEDROOM TWO 12'2" apx x 9'11" apx

Enjoying fantastic views over to Shelley and Emley Moor from the rear facing window, this well proportioned double bedroom sits to the back of the property and again offers ample space for a range of furniture. There is a door which leads through to the landing.







BEDROOM THREE 9'10" apx x 8'9" apx

Also located to the rear of the property is this third double bedroom which enjoys the same views as bedroom two from the window. The room is well presented, is currently housing twin beds and additional items and has a door that leads to the landing.





BEDROOM FOUR 8'9" apx x 7'8" apx

This good sized fourth bedroom would make a fantastic childs room, guest room, study or hobby room. There is a front facing window overlooking Wells Mount and a door which leads to the landing.





BATHROOM 6'6",164'0" apx x 5'9" apx

Comprising of a contemporary white three piece suite including P shaped bath with electric shower over, pedestal hand wash basin with mixer tap and a low level W.C this well presented bathroom is fully tiled in decorative wall tiles, has a useful fitted storage cupboard, obscure glazed side facing window and laminate wood effect flooring. A door leads to the landing.





GARAGE

This integral garage has a handy utility space to the rear including plumbing and space for a washing machine and dryer. There is light and power alongside an electric garage door. An internal door leads to the entrance hall.

FRONT

To the front of the property is a double width driveway and lawned garden. There is gated access down the side of the property to the rear garden.

REAR GARDEN

This beautifully landscaped and maintained garden is fully enclosed and boasts a large stone flagged patio, level lawn and well stocked raised flower beds. There is space down either side of the property for a shed and/or bin storage.







MATERIAL INFORMATION

TENURE: FREEHOLD

ADDITIONAL PROPERTY COSTS: N/A

COUNCIL AND COUNCIL TAX BAND TAX: KIRKLEES COUNCIL TAX BAND D.

PROPERTY CONSTRUCTION: STANDARD BRICK

PARKING: YES AND GARAGE.

UTILITIES:

*Water supply & Sewerage- MAINS

- *Electricity & Gas Supply MAINS
- *Heating Source GAS CENTRAL HEATING
- *Broadband & Mobile FULL FIBRE AVAILABLE.

BUILDING SAFFTY: NOTHING TO MENTION.

RIGHTS AND RESTRICTIONS: NOTHING KNOWN.

FLOOD & FROSION RISK: NO

PLANNING PERMISSIONS AND DEVELOPMENT PROPOSALS: PLANNED EXTENSION TO NUMBER 5 OPPOSITE.

PROPERTY ACCESSIBILITY & ADAPTATIONS: NOTHING TO MENTION.

COAL AND MINEFIELD AREA: NOT KNOWN.

AGENTS NOTES:

Please note information within our sales particulars has been provided by the vendors. Paisley Properties have not had sight of the title documents and therefore the buyer is advised to obtain verification from their solicitor. References to the Tenure of the property are based upon information provided by the vendor and again the buyer should obtain verification from their solicitor.

All measurements are approximate and quoted in metric with imperial equivalents and for general guidance only and whilst every attempt has been made to ensure accuracy, they must not be relied on. We advise you take your own measurements prior to ordering any fixtures, fittings or furnishings.

The fixtures, fittings and appliances referred to have not been tested and therefore no guarantee can be given that they are in working order.

Internal photographs are produced for general information and it must not be inferred that any item shown is included with the property.

You are advised to check availability and book a viewing appointment prior to travelling to view.

PAISLEY PROPERTIES

We are available to do appointments up until 8pm Monday to Friday and up until 4pm Saturday and Sunday so please contact the office if you would like to arrange a viewing. We also offer a competitive sales and letting service, please contact us if you would like to arrange an appointment to discuss marketing your property through Paisley, we would love to help.

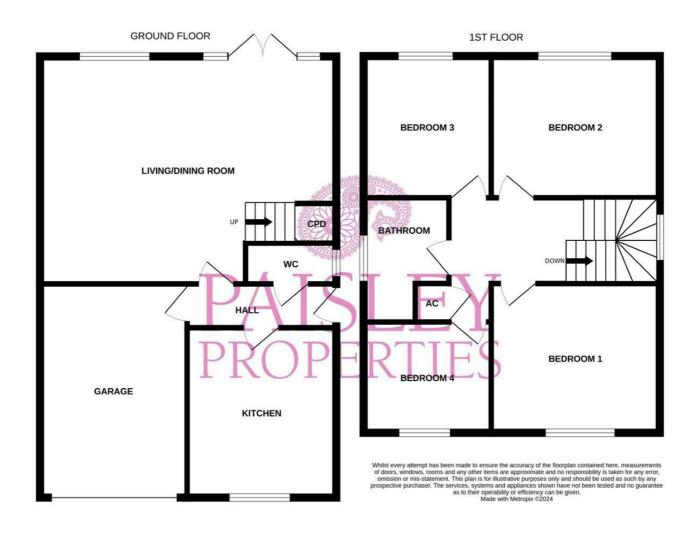
PAISLEY MORTGAGES

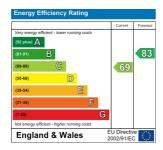
Mandy Weatherhead at our sister company, Paisley Mortgages, is available to offer clear, honest whole of market mortgage advice. We also run a first time buyer academy to help you prepare in advance for your first mortgage, home-mover and re-mortgage advice. If you would like to speak to Mandy, please contact us on 01484 444188 / 07534 847380 / mandy@paisleymortgages.co.uk to arrange an appointment.


*Your home may be repossessed if you do not keep up repayments on your mortgage. *

PAISLEY SURVEYORS

We work alongside Michael Kelly at Paisley Surveyors, who can assist you with any survey requirements on your purchase. We offer 3 levels of survey and can be contacted on 01484 501072 / office@paisley-surveyors.co.uk for a free, no obligation quote or for more information.







www.paisleyproperties.co.uk

Skelmanthorpe Office: 17 Commercial Road, Skelmanthorpe, HD8 9DA t: 01484 443893 Almondbury Office: 75-77 Northgate, Almondbury, HD5 8RX t: 01484 443922

Mapplewell Office: 4 Blacker Road, Mapplewell, S75 6BW t: 01226 395404

